Annual Financial Report

Woodbury Leadership Academy Charter School No. 4228

Woodbury, Minnesota

For the Year Ended June 30, 2016



WOODBURY LEADERSHIP ACADEMY CHARTER SCHOOL NO. 4228 WOODBURY, MINNESOTA

ANNUAL FINANCIAL REPORT

FOR THE YEAR ENDED JUNE 30, 2016

WOODBURY LEADERSHIP ACADEMY CHARTER SCHOOL NO. 4228 WOODBURY, MINNESOTA ANNUAL FINANCIAL REPORT TABLE OF CONTENTS FOR THE YEAR ENDED JUNE 30, 2016

	Page No.
INTRODUCTORY SECTION	~
Board of Directors and Administration	5
FINANCIAL SECTION	
Independent Auditor's Report	9
Management's Discussion and Analysis	13
Basic Financial Statements	
Government-wide Financial Statements	
Statement of Net Position	22
Statement of Activities	23
Fund Financial Statements	
Governmental Funds	
Balance Sheet	26
Reconciliation of the Balance Sheet to the Statement of Net Position	27
Statement of Revenues, Expenditures and Changes in Fund Balances	28
Reconciliation of the Statement of Revenues, Expenditures and Changes in Fund Balances	
to the Statement of Activities	29
General Fund	
Statement of Revenues, Expenditures and Changes in Fund Balances - Budget and Actual	30
Community Service Special Revenue Fund	
Statement of Revenues, Expenditures and Changes in Fund Balances - Budget and Actual	31
Notes to the Financial Statements	33
Required Supplementary Information	
Schedule of Employer's Share of Teachers Retirement Association Net Pension Liability	54
Schedule of Employer's Teachers Retirement Association Contributions	54
Schedule of Employer's Share of Public Employees Retirement Association Net Pension Liability	55
Schedule of Employer's Public Employees Retirement Association Contributions	55
Table	
Uniform Financial Accounting and Reporting Standards Compliance Table	58
OTHER REQUIRED REPORTS	
Independent Auditor's Report	
on Minnesota Legal Compliance	63
Independent Auditor's Report on Internal Control Over Financial	05
Reporting and on Compliance and Other Matters Based on	
an Audit of Financial Statements Performed in Accordance	
With Government Auditing Standards	64
The Sovernment Hummer Standards	01

INTRODUCTORY SECTION

WOODBURY LEADERSHIP ACADEMY CHARTER SCHOOL NO. 4228 WOODBURY, MINNESOTA

FOR THE YEAR ENDED JUNE 30, 2016

WOODBURY LEADERSHIP ACADEMY CHARTER SCHOOL NO. 4228 WOODBURY, MINNESOTA BOARD OF DIRECTORS AND ADMINISTRATION FOR THE YEAR ENDED JUNE 30, 2016

BOARD OF DIRECTORS

Name

Barbara Young Kylie Griffith Cliff MacDonald Eric Jungmann Romana Krejci Position

Chair Secretary Member Member Member

ADMINISTRATION

Name

Vacant

Position

Director

FINANCIAL SECTION

WOODBURY LEADERSHIP ACADEMY CHARTER SCHOOL NO. 4228 WOODBURY, MINNESOTA

FOR THE YEAR ENDED JUNE 30, 2016



INDEPENDENT AUDITOR'S REPORT

Members of the Board of Directors Woodbury Leadership Academy, Charter School No. 4228 Woodbury, Minnesota

Report on the Financial Statements

We have audited the accompanying financial statements of the governmental activities and the major funds of the Woodbury Leadership Academy, Charter School No. 4228, (the Charter School), Woodbury, Minnesota as of and for the year ended June 30, 2016, and the related notes to the financial statements, which collectively comprise the Charter School's basic financial statements as listed in the table of contents.

Management's Responsibility for the Financial Statements

Management is responsible for the preparation and fair presentation of these financial statements in accordance with accounting principles generally accepted in the United States of America; this includes the design, implementation, and maintenance of internal control relevant to the preparation and fair presentation of financial statements that are free from material misstatement, whether due to fraud or error.

Auditor's Responsibility

Our responsibility is to express opinions on these financial statements based on our audit. We conducted our audit in accordance with auditing standards generally accepted in the United States of America and the standards applicable to financial audits contained in *Government Auditing Standards*, issued by the Comptroller General of the United States. Those standards require that we plan and perform the audit to obtain reasonable assurance about whether the financial statements are free of material misstatement.

An audit involves performing procedures to obtain audit evidence about the amounts and disclosures in the financial statements. The procedures selected depend on the auditor's judgment, including the assessment of the risks of material misstatement of the financial statements, whether due to fraud or error. In making those risk assessments, the auditor considers internal control relevant to the Charter School's preparation and fair presentation of the financial statements in order to design audit procedures that are appropriate in the circumstances, but not for the purpose of expressing an opinion on the effectiveness of the Charter School's internal control. Accordingly, we express no such opinion. An audit also includes evaluating the appropriateness of accounting policies used and the reasonableness of significant accounting estimates made by management, as well as evaluating the overall financial statement presentation.

We believe that the audit evidence we have obtained is sufficient and appropriate to provide a basis for our audit opinions.

Opinions

In our opinion, the financial statements referred to above present fairly, in all material respects, the respective financial position of the governmental activities and the major funds of the Charter School as of June 30, 2016, and the respective changes in financial position thereof and the respective budgetary comparison for the General and Community Service funds for the period then ended in conformity with accounting principles generally accepted in the United States of America.

Other Matters

Required Supplementary Information

Accounting principles generally accepted in the United States of America require that the Management's Discussion and Analysis starting on page 13 and the Schedule of Employer's Shares of the Net Pension Liability and the Schedules of Employer's Contributions on page 54 be presented to supplement the basic financial statements. Such information, although not a part of the basic financial statements, is required by the Governmental Accounting Standards Board, who considers it to be an essential part of financial reporting for placing the basic financial statements in an appropriate operational, economic, or historical context. We have applied certain limited procedures to the required supplementary information in accordance with auditing standards generally accepted in the United States of America, which consisted of inquiries of management about the methods of preparing the information and comparing the information for consistency with management's responses to our inquiries, the basic financial statements, and other knowledge we obtained during our audit of the basic financial statements. We do not express an opinion or provide any assurance on the information because the limited procedures do not provide us with sufficient evidence to express an opinion or provide any assurance.

Other Information

Our audit was conducted for the purpose of forming opinions on the financial statements that collectively comprise the Charter School's basic financial statements. The introductory section and individual fund schedule and table are presented for purposes of additional analysis and are not a required part of the basic financial statements.

The table is the responsibility of management and was derived from and relate directly to the underlying accounting and other records used to prepare the basic financial statements. The information has been subjected to the auditing procedures applied in the audit of the basic financial statements and certain additional procedures, including comparing and reconciling such information directly to the underlying accounting and other records used to prepare the basic financial statements or to the basic financial statements themselves, and other additional procedures in accordance with auditing standards generally accepted in the United States of America. In our opinion, the table is fairly stated in all material respects in relation to the basic financial statements as a whole.

The introductory section has not been subjected to the auditing procedures applied in the audit of the basic financial statements and, accordingly, we do not express an opinion or provide any assurance on it.

Other Reporting Required by Government Auditing Standards

In accordance with *Government Auditing Standards*, we have also issued our report dated October 24, 2016 on our consideration of the Charter School's internal control over financial reporting and on our tests of its compliance with certain provisions of laws, regulations, contracts, and grant agreements and other matters. The purpose of that report is to describe the scope of our testing of internal control over financial reporting and the results of that testing and not to provide an opinion on the internal control over financial reporting or on compliance. That report is an integral part of an audit performed in accordance with *Government Auditing Standards* in considering the Charter School's internal control over financial reporting and compliance.

Undo Eich & Mayers, LLP

ABDO, EICK & MEYERS, LLP Minneapolis, Minnesota October 24, 2016

 $\begin{array}{c} \begin{array}{c} People \\ + Process_* \\ \hline Going \\ Beyond_{the} \\ Numbers \end{array}$

Management's Discussion and Analysis

As management of the Woodbury Leadership Academy (the Charter School), Minneapolis, Minnesota, we offer readers of the Charter School's financial statements this narrative overview and analysis of the financial activities of the Charter School for the period ended June 30, 2016.

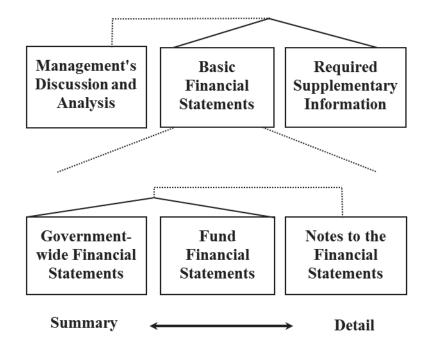
Financial Highlights

- The net position of Charter School was \$523,633 at the close of fiscal year 2016. Of this amount, \$319,845 (*unrestricted net position*) may be used to meet the Charter School's ongoing obligations to students and creditors.
- The Charter School's total net position increased by \$181,942 due to this being the second year of the Charter School.
- As of the close of the current fiscal year, the Charter School's governmental funds reported an ending fund balance of \$537,910. Of this amount, \$373,214 is unassigned and available for spending at the Charter School's discretion, \$37,649 is nonspendable for prepaid items and \$127,047 is restricted for community service.
- At the end of the current fiscal year, unassigned fund balance for the General fund was 17.7 percent of total General fund expenditures.

Overview of the Financial Statements

This discussion and analysis is intended to serve as an introduction to the Charter School's basic financial statements. The Charter School's basic financial statements comprise three components: 1) government-wide financial statements, 2) fund financial statements, and 3) notes to the financial statements. This report also contains other supplemental information in addition to the basic financial statements themselves.

The financial statements also include notes that explain some of the information in the financial statements and provide more detailed data. The following chart shows how the various parts of this annual report are arranged and related to one another:



The following chart summarizes the major features of the Charter School's financial statements, including the portion of the Charter School's activities they cover and the types of information they contain. The remainder of this overview section of management's discussion and analysis highlights the structure and contents of each of the statements:

		Fund Financial Statements
Scope	Government-wide Statements Entire Charter School (except fiduciary funds)	Governmental Funds The activities of the Charter School that are not fiduciary, such as special education and building maintenance
Required financial statements	Statement of Net PositionStatement of Activities	 Balance Sheet Statement of Revenues, Expenditures, and Changes in Fund Balances
Accounting basis and measurement focus	Accrual accounting and economic resources focus	Modified accrual accounting and current financial focus
Type of asset/liability information	All assets and liabilities, both financial and capital, short-term and long-term	Generally assets expected to be used up and liabilities that come due during the year or soon thereafter; no capital assets or long-term liabilities included
Type of deferred outflows/inflows of resources information	All deferred outflows/inflows of resources, regardless of when cash is received or paid	Only deferred outflows of resources expected to be used up and deferred inflows of resources that come due during the year or soon thereafter; no capital assets included
Type of inflow/out flow information	All revenues and expenditures during year, regardless of when cash is received or paid	Revenues for which cash is received during or soon after the end of the year; expenditures when goods or services have been received and the related liability is due and payable

Government-wide financial statements. The *government-wide financial statements* are designed to provide readers with a broad overview of the Charter School's finances, in a manner similar to a private-sector business.

The *statement of net position* presents information on all of the Charter School's assets, deferred inflows, liabilities and deferred outflows, with the difference between the two reported as *net position*. Over time, increases or decreases in net position may serve as a useful indicator of whether the financial position of the Charter School is improving or deteriorating.

The *statement of activities* presents information showing how the Charter School's net position changed during the most recent fiscal year. All changes in net position are reported as soon as the underlying event giving rise to the change occurs, *regardless of the timing of related cash flows*. Thus, revenues and expenses are reported in this statement for some items that will only result in cash flows in future fiscal periods (e.g., earned but unused vacation leave).

The government-wide financial statements display functions of the Charter School that are principally supported by intergovernmental revenues (*governmental activities*). The governmental activities of the Charter School include administration, district support services, elementary and secondary regular instruction, special education instruction, community education and services, instructional support services, pupil support services, sites and buildings, and fiscal and other fixed cost programs.

The government-wide financial statements can be found starting on page 22 of this report.

Fund financial statements. A *fund* is a grouping of related accounts that is used to maintain control over resources that have been segregated for specific activities or objectives. The Charter School, like other state and local governments, uses fund accounting to ensure and demonstrate compliance with finance-related legal requirements.

Governmental funds. *Governmental funds* are used to account for essentially the same functions reported as *governmental activities* in the government-wide financial statements. However, unlike the government-wide financial statements, governmental fund financial statements focus on *near-term inflows and outflows of spendable resources*, as well as on *balances of spendable resources* available at the end of the fiscal year. Such information may be useful in evaluating a government's near-term financing requirements.

Because the focus of governmental funds is narrower than that of the government-wide financial statements, it is useful to compare the information presented for *governmental funds* with similar information presented for *governmental activities* in the government-wide financial statements. By doing so, readers may better understand the long-term impact of the Charter School's near-term financing decisions. Both the governmental fund balance sheet and the governmental fund statement of revenues, expenditures and changes in fund balances provide a reconciliation to facilitate this comparison between *governmental funds* and *governmental activities*.

The Charter School maintains two individual governmental funds. Information is presented in the governmental fund balance sheet and in the governmental fund statement of revenues, expenditures and changes in fund balances for the General fund and the Community Service fund.

The Charter School adopts an annual appropriated budget for its General fund and the Community Service fund. A budgetary comparison statement has been provided for the General fund and the Community Service fund to demonstrate compliance with this budget.

The basic governmental fund financial statements can be found starting on page 26 of this report.

Notes to the financial statements. The notes provide additional information that is essential to a full understanding of the data provided in the government-wide and fund financial statements. The notes to the financial statements can be found starting on page 33 of this report.

Other information. The table can be found starting on page 58 of this report.

Government-wide Financial Analysis

As noted earlier, net position may serve over time as a useful indicator of a government's financial position. In the case of the Charter School, assets and deferred outflows exceeded liabilities and deferred inflows by \$523,633 at the close of the 2016 fiscal year.

A portion of the Charter School's net position, \$76,741, reflects its investment in capital assets (e.g., equipment). The Charter School uses these capital assets to provide services to students; consequently, these assets are *not* available for future spending.

Woodbury Leadership Academy's Summary of Net Position

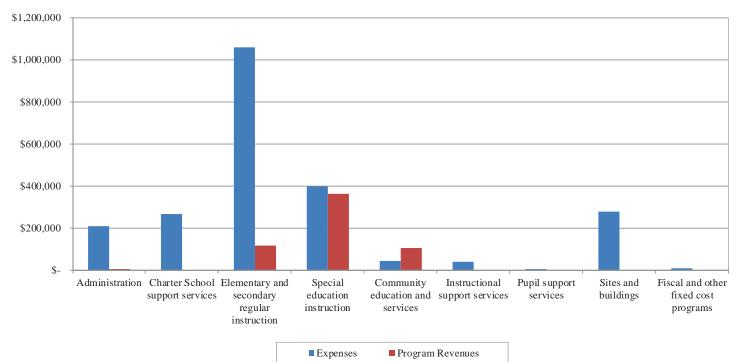
	C	Governmental Activities	l Activities			
	2016	2015	Increase (Decrease)			
Assets						
Current and other assets	\$ 670,337	\$ 324,528	\$ 345,809			
Capital assets, net of depreciation	76,741	69,153	7,588			
Total assets	747,078	393,681	353,397			
Deferred outflows of resources	768,381	54,704	713,677			
Liabilities						
Noncurrent liabilities outstanding	790,460	-	790,460			
Current and other liabilities	132,427	106,694	25,733			
Total liabilities	922,887	106,694	816,193			
Deferred inflows of resources	68,939		68,939			
Net position						
Investment in capital assets	76,741	69,153	7,588			
Restricted	127,047	59,034	68,013			
Unrestricted	319,845	213,504	106,341			
Total net position	\$ 523,633	\$ 341,691	\$ 181,942			

At the end of the current fiscal year, the Charter School is able to report positive balances all three categories of net position. The Charter School's net position increased by \$181,942. Key elements of this increase are shown in the table on the following page.

Woodbury Leadership Academy's Changes in Net Position

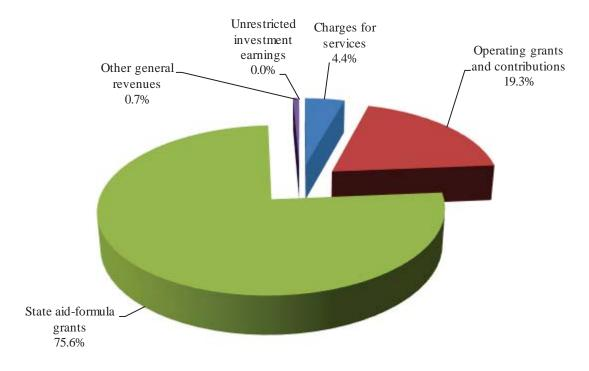
		ties	
	2016	2015	Increase (Decrease)
Revenues			
Program revenues			
Charges for services	\$ 108,44	\$ 90,704	\$ 17,743
Operating grants and contributions	478,33	36 168,677	309,659
General revenues			
State aid-formula grants	1,872,22	1,480,837	391,386
Other general revenues	16,77	28,303	(11,526)
Unrestricted investment earnings	Ç	15	79
Total revenues	2,475,87	1,768,536	707,341
Expenses			
Administration	207,08	123,767	83,317
Charter School support services	266,52	202,847	63,674
Elementary and secondary regular instruction	1,057,92	687,093	370,836
Special education instruction	398,80	00 167,605	231,195
Community education and services	41,51	4 30,060	11,454
Instructional support services	38,06	59 24,934	13,135
Pupil support services	61	9 13,441	(12,822)
Sites and buildings	277,15	55 169,011	108,144
Fiscal and other fixed cost programs	6,24	8,087	(1,843)
Total expenses	2,293,93	351,426,845	867,090
Change in net position	181,94	341,691	(159,749)
Net position, July 1	341,69		341,691
Net position, June 30	\$ 523,63	33 \$ 341,691	\$ 181,942

The following graph depicts various governmental activities and shows the expenses and program revenues directly related to those activities.



Expenses and Program Revenue - Governmental Activities Graph

Revenue by Source - Governmental Activities Graph



Financial Analysis of the Charter School's Funds

As noted earlier, the Charter School uses fund accounting to ensure and demonstrate compliance with finance-related legal requirements.

Governmental funds. The focus of the Charter School's *governmental funds* is to provide information on near-term inflows, outflows and balances of *spendable* resources. Such information is useful in assessing the Charter School's financing requirements. In particular, *unassigned fund balance* may serve as a useful measure of a government's net resources available for spending at the end of the fiscal year.

As of the end of the current fiscal year, the Charter School's governmental funds reported combined ending fund balances of \$537,910. Approximately 69.4 percent of this total amount, \$373,214, constitutes unassigned fund balance. The remainder of fund balance is not available for new spending because it is nonspendable for prepaid items (\$37,649) and restricted for community service (\$127,047).

The General fund is the primary operating fund of the Charter School. At the end of the current year, the fund balance of the General fund was \$410,863. As a measure of the General fund's liquidity, it may be useful to compare fund balance to total fund expenditures. Unassigned fund balance represents 17.7 percent of fund expenditures. The fund balance of the Charter School's General fund increased \$252,063 during the current fiscal year.

As of the end of the current fiscal year, the Charter School's Community Service special revenue fund reported an ending fund balance of \$127,047.

General Fund Budgetary Highlights

The Charter School amended their budget during the year. The original General fund budget called for an increase in fund balance of \$100,739. The final budget called for an increase in fund balance of \$92,912.

Overall, total revenues were \$97,255 less than budgeted. This is due to the Federal CSP grant revenue being \$115,000 less than anticipated which in turn is due to fewer federal grant expenditures being made by year end. These funds will be spent (and revenue will be recognized) in fiscal year 2016-2017.

On the expenditure side, total expenditures were \$256,406 less than budget. Approximately \$115,000 of the budgeted expenditures related to the Federal grant and these expenditures will be made in 2016-2017. We also came in under budget in various other areas such as salaries and benefits, repairs and maintenance, field trip transportation, instructional supplies, equipment and communication.

Capital Assets

The Charter School's investment in capital assets for its governmental activities as of June 30, 2016 amounts to \$76,741 (net of accumulated depreciation). This investment in capital assets includes equipment. Total depreciation for the year was \$10,340. The following is a schedule of capital assets as of June 30, 2016.

Additional information on the Charter School's capital assets can be found in Note 3B on page 40 of this report.

Woodbury Leadership Academy's Capital Assets

(net of depreciation)

	Governmental Activities					
	20	016		2015		crease crease)
-	\$	76,741	\$	69,153	\$	7,588

Equipment

Economic Factors and Next Year's Budgets and Rates

- The Charter School is dependent on enrollment as well as the State of Minnesota for the majority of its revenue.
- The Charter School's growth is dependent upon its space. Currently the school is exploring other facility options so that it can continue to grow its enrollment and program in future years.
- The School will strive to maintain a commitment to academic excellence and educational opportunity for all students within a framework of financial fiduciary responsibility.

These factors were considered in preparing the Charter School's budget for the 2017 fiscal year.

Requests for Information

This financial report is designed to provide a general overview of the Charter School's finances for all those with an interest in the Charter School's finances. Questions concerning any of the information provided in this report or requests for additional financial information should be addressed to Bert Strassburg, Director, Woodbury Leadership Academy, No. 4228, 600 Weir Drive, Woodbury, Minnesota 55125.

GOVERNMENT-WIDE FINANCIAL STATEMENTS

WOODBURY LEADERSHIP ACADEMY CHARTER SCHOOL NO. 4228 WOODBURY, MINNESOTA

> FOR THE YEAR ENDED JUNE 30, 2016

WOODBURY LEADERSHIP ACADEMY CHARTER SCHOOL NO. 4228 WOODBURY, MINNESOTA STATEMENT OF NET POSITION JUNE 30, 2016

	Governmental Activities
ASSETS	¢ 201.005
Cash and temporary investments	\$ 391,695
Deposits receivable	503
Due from Minnesota Department of Education	227,641
Due from Federal government	7,384
Due from other governments	5,465
Prepaid items	37,649
Capital assets	
Depreciable assets, net of accumulated depreciation	76,741
TOTAL ASSETS	747,078
DEFERRED OUTFLOW OF RESOURCES	
Deferred pension resources	768,381
F	
LIABILITIES	
Accounts and other payables	14,840
Accrued salaries payable	117,587
Noncurrent liabilities - due in more than one year	
Pension liability	790,460
TOTAL LIABILITIES	922,887
DEFERRED INFLOW OF RESOURCES	
Deferred inflows of resources	68,939
NET POSITION	
Investment in capital assets	76,741
Restricted	
Community service	127,047
Unrestricted	319,845
TOTAL NET POSITION	\$ 523,633

WOODBURY LEADERSHIP ACADEMY CHARTER SCHOOL NO. 4228 WOODBURY, MINNESOTA STATEMENT OF ACTIVITIES FOR THE YEAR ENDED JUNE 30, 2016

Functions/Programs				narges for	Program Revenue Operating Grants and	Capital Grants and	Re C N Go	(Expenses) venues and changes in et Position
Governmental activities		Expenses		Services	Contributions	Contributions		Activities
Administration	\$	207,084	\$	4,144	\$ -	\$ -	\$	(202.040)
	Ф	266,521	Ф	4,144	ф –	ф -	Э	(202,940)
Charter School support services		200,521		-	-	-		(266,521)
Elementary and secondary regular instruction		1,057,929			116,544			(941,385)
Special education instruction		398,800		-	361,792	-		(37,008)
Community education and services		41,514		104,303	501,792	-		(37,008) 62,789
Instructional support services		41,314 38,069		104,505	-	-		(38,069)
Pupil support services		58,009 619		-	-	-		(58,009) (619)
Sites and buildings		277,155		-	-	-		(277,155)
Fiscal and other fixed cost programs		6,244		-	-	-		(6,244)
Fiscal and other fixed cost programs		0,244						(0,244)
Total governmental activities	\$	2,293,935	\$	108,447	\$ 478,336	\$ -		(1,707,152)
	Other g	evenues d formula gra eneral revenu icted investm	ies	rnings				1,872,223 16,777 94
	Total	general rever	nues					1,889,094
	Cha	inge in net po	osition					181,942
	Net posit	ion, July 1						341,691
	Net posit	ion, June 30					\$	523,633

FUND FINANCIAL STATEMENTS

WOODBURY LEADERSHIP ACADEMY CHARTER SCHOOL NO. 4228 WOODBURY, MINNESOTA

FOR THE YEAR ENDED JUNE 30, 2016

WOODBURY LEADERSHIP ACADEMY CHARTER SCHOOL NO. 4228 WOODBURY, MINNESOTA BALANCE SHEET GOVERNMENTAL FUNDS JUNE 30, 2016

	General	Community Service		Total Funds	
ASSETS					
Cash and temporary investments	\$ 264,198	\$ 127,497	\$	391,695	
Deposits receivable	503	-		503	
Due from Minnesota Department of Education	227,641	-		227,641	
Due from Federal government	7,384	-		7,384	
Due from other governments	5,465	-		5,465	
Prepaid items	 37,649			37,649	
TOTAL ASSETS	\$ 542,840	\$ 127,497	\$	670,337	
LIABILITIES					
Accounts and other payables	\$ 14,390	\$ 450	\$	14,840	
Accrued salaries payable	 117,587	 -		117,587	
TOTAL LIABILITIES	 131,977	 450		132,427	
FUND BALANCES					
Nonspendable prepaid items	37,649	-		37,649	
Restricted for community service	-	127,047		127,047	
Unassigned	 373,214	 -		373,214	
TOTAL FUND BALANCES	 410,863	 127,047		537,910	
TOTAL LIABILITIES AND FUND BALANCES	\$ 542,840	\$ 127,497	\$	670,337	

WOODBURY LEADERSHIP ACADEMY CHARTER SCHOOL NO. 4228 WOODBURY, MINNESOTA RECONCILIATION OF THE BALANCE SHEET TO THE STATEMENT OF NET POSITION GOVERNMENTAL FUNDS JUNE 30, 2016

Amounts reported for governmental activities in the statement of net position are different because

Total fund balances - governmental funds	\$ 537,910
Capital assets used in governmental activities are not financial resources and therefore are not reported as assets in governmental funds.	
Cost of capital assets	89.938
Less accumulated depreciation	(13,197)
Noncurrent liabilites are not due and payable in the current period and therefore are not reported as liabilities in the funds. Noncurrent liabilities at year end consist of	
Pension liability	(790,460)
Governmental funds do not report long-term amounts related to pensions.	
Deferred outflows of pension resources	768,381
Deferred inflows of pension resources	 (68,939)
Total net position - governmental activities	\$ 523,633

WOODBURY LEADERSHIP ACADEMY CHARTER SCHOOL NO. 4228 WOODBURY, MINNESOTA STATEMENT OF REVENUES, EXPENDITURES AND CHANGES IN FUND BALANCES GOVERNMENTAL FUNDS FOR THE YEAR ENDED JUNE 30, 2016

		General		mmunity Service		Total Funds	
REVENUES	¢	20.021	¢	104 202	¢	125 224	
Other local and county revenue	\$	20,921 94	\$	104,303	\$	125,224	
Interest earned on investments Revenue from state sources				-		94	
		2,193,730		-		2,193,730	
Revenue from federal sources		142,610		_		142,610	
TOTAL REVENUES		2,357,355		104,303		2,461,658	
EXPENDITURES							
Current							
Administration		187,451		-		187,451	
Charter School support services		249,671		-		249,671	
Elementary and secondary regular instruction		928,128		-		928,128	
Special education instruction		383,690		-		383,690	
Community education and services		-		36,290		36,290	
Instructional support services		32,892		-		32,892	
Pupil support services		619		-		619	
Sites and buildings		269,778		-		269,778	
Fiscal and other fixed cost programs		6,244		-		6,244	
Capital outlay							
Charter School support services		354		-		354	
Elementary and secondary regular instruction		41,054		-		41,054	
Special education instruction		756		-		756	
Instructional support services		4,655		-		4,655	
TOTAL EXPENDITURES		2,105,292		36,290		2,141,582	
NET CHANGE IN FUND BALANCE		252,063		68,013		320,076	
FUND BALANCE, JULY 1		158,800		59,034		217,834	
FUND BALANCE, JUNE 30	\$	410,863	\$	127,047	\$	537,910	

WOODBURY LEADERSHIP ACADEMY CHARTER SCHOOL NO. 4228 WOODBURY, MINNESOTA RECONCILIATION OF THE STATEMENT OF REVENUES, EXPENDITURES AND CHANGES IN FUND BALANCES TO THE STATEMENT OF ACTIVITIES GOVERNMENTAL FUNDS FOR THE YEAR ENDED JUNE 30, 2016

Amounts reported for governmental activities in the statement of activities are different because

Net change in fund balances - governmental funds	\$ 320,076
Capital outlays are reported in governmental funds as expenditures. However, in the statement of	
activities, the cost of those assets is allocated over the estimated useful lives as depreciation expense.	
Capital outlays	17,928
Depreciation expense	(10,340)
Long-term pension activity is not reported in governmental funds.	
Pension expense	(159,941)
Direct aid contributions	14,219
Change in net position - governmental activities	\$ 181,942

WOODBURY LEADERSHIP ACADEMY CHARTER SCHOOL NO. 4228 WOODBURY, MINNESOTA STATEMENT OF REVENUES, EXPENDITURES AND CHANGES IN FUND BALANCES -BUDGET AND ACTUAL GENERAL FUND FOR THE YEAR ENDED JUNE 30, 2016

	Budgeted Amounts				Actual		Variance with	
REVENUES	Original		Final		Amounts		Final Budget	
Other local and county revenue	\$	29,200	\$	27,100	\$	20,921	\$	(6,179)
Interest earned on investments	φ	29,200	φ	27,100	φ	20,921 94	φ	(0,179)
Revenue from state sources		2,046,416		8.5 2,179,206		2,193,730		14,524
Revenue from federal sources		2,040,410		2,179,200 248,219		2,193,730		(105,609)
Revenue from federal sources		247,000		248,219		142,010		(103,009)
TOTAL REVENUES		2,322,636		2,454,610		2,357,355		(97,255)
EXPENDITURES								
Current								
Administration		110,810		198,204		187,451		10,753
Charter School support services		275,856		258,805		249,671		9,134
Elementary and secondary regular instruction		1,048,559		1,055,597		928,128		127,469
Special education instruction		242,147		360,297		383,690		(23,393)
Instructional support services		61,013		50,086		32,892		17,194
Pupil support services		32,600		12,290		619		11,671
Sites and buildings		291,313		286,614		269,778		16,836
Fiscal and other fixed cost programs		14,000		9,000		6,244		2,756
Capital outlay								
Charter School support services		7,000		500		354		146
Elementary and secondary regular instruction		10,100		121,877		41,054		80,823
Special education instruction		4,500		755		756		(1)
Instructional support services		4,799		4,073		4,655		(582)
Sites and buildings		119,200		3,600		-		3,600
TOTAL EXPENDITURES		2,221,897		2,361,698		2,105,292		256,406
NET CHANGE IN FUND BALANCES		100,739		92,912		252,063		159,151
FUND BALANCES, JULY 1		158,800		158,800		158,800		-
FUND BALANCES, JUNE 30	\$	259,539	\$	251,712	\$	410,863	\$	159,151

The notes to the financial statements are an integral part of this statement.

WOODBURY LEADERSHIP ACADEMY CHARTER SCHOOL NO. 4228 WOODBURY, MINNESOTA STATEMENT OF REVENUES, EXPENDITURES AND CHANGES IN FUND BALANCES -BUDGET AND ACTUAL COMMUNITY SERVICE SPECIAL REVENUE FUND FOR THE YEAR ENDED JUNE 30, 2016

	Budgeted Amounts				Actual		Variance with	
	Original		Final		Amounts		Final Budget	
REVENUES								
Other local and county revenue	\$	82,000	\$	75,894	\$	104,303	\$	28,409
EXPENDITURES								
Current								
Community education and services		40,500		30,347		33,617		(3,270)
Capital outlay								
Community education and services		-		4,000		2,673		1,327
TOTAL EXPENDITURES		40,500		34,347		36,290		(1,943)
TOTAL EXI ENDITORES		40,500		54,547		30,290		(1,9+3)
NET CHANGE IN FUND BALANCES		41,500		41,547		68,013		26,466
FUND BALANCES, JULY 1		59,034		59,034		59,034		
FUND BALANCES, JUNE 30	\$	100,534	\$	100,581	\$	127,047	\$	26,466

The notes to the financial statements are an integral part of this statement.

Note 1: SUMMARY OF SIGNIFICANT ACCOUNTING POLICIES

A. Reporting entity

Woodbury Leadership Academy, (the Charter School), Woodbury, Minnesota is a nonprofit that was incorporated on November 12, 2013 as a non-profit corporation under section 501(c)3 of the Internal Revenue Code of 1954, for the purpose of providing educational services to individuals within the area. The Charter School is authorized by Volunteers of America - Minnesota. The permanent governing body consists of a nine member Board of Directors.

The Charter School has considered all potential units for which it is financially accountable and other organizations for which the nature and significance of their relationship with the Charter School are such that exclusion would cause the Charter School's financial statements to be misleading or incomplete. The Governmental Accounting Standards Board (GASB) has set forth criteria to be considered in determining financial accountability. These criteria include appointing a voting majority of an organization's governing body, and (1) the ability of the primary government to impose its will on that organization or (2) the potential for the organization to provide specific benefits to, or impose specific financial burdens on the primary government. The Charter School has no component units that meet the GASB criteria.

Aside from its authorization, Volunteers of America - Minnesota has no authority, control, power, or administrative responsibilities over the Charter School. Therefore, the Charter School is not considered a component unit of Volunteers of America.

In accordance with Minnesota statutes, the School Board has elected to control or be financially accountable for extracurricular student activities. Accordingly, the accounts and transactions are included in the financial statements within the General fund.

B. Government-wide and fund financial statements

The government-wide financial statements (i.e., the statement of net position and the statement of activities) report information on all of the non-fiduciary activities of the primary government.

The statement of activities demonstrates the degree to which the direct expenses of a given function or segment are offset by program revenues. *Direct expenses* are those that are clearly identifiable with a specific function or segment. Amounts reported as *Program revenues* include 1) charges to customers or applicants who purchase, use, or directly benefit from goods, services or privileges provided by a given function or segment and 2) grants and contributions that are restricted to meeting the operational or capital requirements of a particular function or segment. State aid formula grants and other internally dedicated resources are reported as general revenues rather than as program revenues.

Separate financial statements are provided for governmental funds. Major individual governmental funds are reported as separate columns in the fund financial statements.

Note 1: SUMMARY OF SIGNIFICANT ACCOUNTING POLICIES - CONTINUED

C. Measurement focus, basis of accounting and financial statement presentation

The government-wide financial statements are reported using the *economic resources measurement focus* and the *accrual basis of accounting*. Revenues are recorded when earned and expenses are recorded when a liability is incurred, regardless of the timing of related cash flows. Grants and similar items are recognized as revenue as soon as all eligibility requirements imposed by the provider have been met.

Governmental fund financial statements are reported using the *current financial resources measurement focus* and the *modified accrual basis of accounting*. Revenues are recognized as soon as they are both measurable and available. Revenues are considered *available* when they are collectible within the current period or soon enough thereafter to pay liabilities of the current period. State revenue is recognized in the year to which it applies according to Minnesota statutes and accounting principles generally accepted in the United States of America. Minnesota statutes include State aid funding formulas for specific fiscal years. Federal revenue is recorded in the year in which the related expenditure was made. Other revenue is considered available if collected within one year.

Expenditures generally are recorded when a liability is incurred, as under accrual accounting. However, debt service expenditures, as well as expenditures related to compensated absences and claims and judgments, are recorded only when payment is due. General capital asset acquisitions are reported as expenditures in governmental funds. Issuance of long-term debt and acquisitions under capital leases are reported as other financing sources.

Revenue resulting from exchange transactions, in which each party gives and receives essentially equal value, is recorded on the accrual basis when the exchange takes place. On a modified accrual basis, revenue is recorded in the year in which the resources are measurable and become available.

Non-exchange transactions, in which the Charter School receives value without directly giving equal value in return, include grants, entitlement and donations. Revenue from grants, entitlements and donations is recognized in the year in which all eligibility requirements have been satisfied. Eligibility requirements include timing requirements which specify the year when the resources are required to be used or the year when use is first permitted, matching requirements, in which the Charter School must provide local resources to be used for a specified purpose, and expenditure requirements, in which the resources are provided to the Charter School on a reimbursement basis. On a modified accrual basis, revenue from non-exchange transaction must also be available before it can be recognized.

The preparation of the basic financial statements in conformity with generally accepted accounting principles in the United States of America requires management to make estimates and assumption that affect certain reported amounts and disclosures. Accordingly, actual results could differ from those estimates.

Description of funds

The Charter School funds have been established by the State of Minnesota Department of Education. Each fund is accounted for as an independent entity. Descriptions of the funds included in the report are as follows:

Major governmental funds

The *General fund* is the Charter School's primary operating fund. It accounts for all financial resources of the Charter School, except those required to be accounted for in another fund.

The Community Service special revenue fund is used to account for the Charter School's after school program.

As a general rule, the effect of interfund activity has been eliminated from the government-wide financial statements.

Note 1: SUMMARY OF SIGNIFICANT ACCOUNTING POLICIES - CONTINUED

D. Assets, deferred outflows of resources, liabilities, deferred inflows of resources and net position/fund balance

Deposits and investments

The Charter School's cash and cash equivalents are considered to be cash on hand, demand deposits and short-term investments with original maturities of three months or less from the date of acquisition.

The Charter School may also invest idle funds as authorized by Minnesota statutes, as follows:

- 1. Direct obligations or obligations guaranteed by the United States or its agencies.
- 2. Shares of investment companies registered under the Federal Investment Company Act of 1940 and received the highest credit rating, rated in one of the two highest rating categories by a statistical rating agency, and have a final maturity of thirteen months or less.
- 3. General obligations of a state or local government with taxing powers rated "A" or better; revenue obligations rated "AA" or better.
- 4. General obligations of the Minnesota Housing Finance Agency rated "A" or better.
- 5. Obligation of a school district with an original maturity not exceeding 13 months and (i) rated in the highest category by a national bond rating service or (ii) enrolled in the credit enhancement program pursuant to statute section 126C.55.
- 6. Bankers' acceptances of United States banks eligible for purchase by the Federal Reserve System.
- 7. Commercial paper issued by United States banks corporations or their Canadian subsidiaries, of highest quality category by at least two nationally recognized rating agencies, and maturing in 270 days or less.
- 8. Repurchase or reverse repurchase agreements and securities lending agreements with financial institutions qualified as a "depository" by the government entity, with banks that are members of the Federal Reserve System with capitalization exceeding \$10,000,000, a primary reporting dealer in U.S. government securities to the Federal Reserve Bank of New York, or certain Minnesota securities broker-dealers.
- 9. Guaranteed Investment Contracts (GIC's) issued or guaranteed by a United States commercial bank, a domestic branch of a foreign bank, a United States insurance company, or its Canadian subsidiary, whose similar debt obligations were rated in one of the top two rating categories by a nationally recognized rating agency.

The Charter School does not have and investments or a formal investment policy.

Due from Federal government, Minnesota Department of Education, and other governments

Due from Federal government, Minnesota Department of Education, and other governments include amounts billed for services provided before year end as well as amounts for expenditures that have been incurred before year end that will be reimbursed with State and Federal funding. No substantial losses are anticipated from present receivable balances, therefore no allowance for uncollectible has been recorded.

Prepaid items

Certain payments to vendors reflect costs applicable to future accounting periods and are recorded as prepaid items in both the government-wide and fund financial statements.

Note 1: SUMMARY OF SIGNIFICANT ACCOUNTING POLICIES - CONTINUED

Capital assets

Capital assets include equipment. Capital assets are defined by the Charter School as assets with an initial, individual cost of more than \$1,000 (amount not rounded). Such assets are recorded at historical cost or estimated historical cost if purchased or constructed. The costs of normal maintenance and repairs that do not add to the value of the asset or materially extend asset lives are not capitalized. Donated capital assets are recorded at estimated fair market value at the date of donation.

Capital assets are recorded in the government-wide financial statements, but are not reported in the fund financial statements. Equipment of the Charter School is depreciated using the straight-line method over their estimated useful lives. Useful lives vary from 5 to 10 years for equipment.

Deferred outflows of resources

In addition to assets, the statement of financial position will sometimes report a separate section for deferred outflows of resources. This separate financial statement element, deferred outflows of resources, represents a consumption of net position that applies to a future period(s) and so will not be recognized as an outflow of resources (expense/ expenditure) until then. The Charter School only has one item that qualifies for reporting in this category, which is pension contributions subsequent to the measurement date reported in the government-wide statement of net position. This amount will be reflected in the net pension liability in the next measurement period.

Pensions

Teachers Retirement Association (TRA)

For purposes of measuring the net pension liability, deferred outflows/inflows of resources, and pension expense, information about the fiduciary net position of the Teachers Retirement Association (TRA) and additions to/deductions from TRA's fiduciary net position have been determined on the same basis as they are reported by TRA.

TRA has a special funding situation created by direct aid contributions made by the State of Minnesota, City of Minneapolis and Minneapolis School District. The direct aid is a result of the merger of the Minneapolis Teachers Retirement Fund Association merger into TRA in 2006. Additional information can be found in Note 5.

Public Employees Retirement Association (PERA)

For purposes of measuring the net pension liability, deferred outflows/inflows of resources, and pension expense, information about the fiduciary net position of the Public Employees Retirement Association (PERA) and additions to/deductions from PERA's fiduciary net position have been determined on the same basis as they are reported by PERA. For this purpose, plan contributions are recognized as of employer payroll paid dates and benefit payments and refunds are recognized when due and payable in accordance with the benefit terms. Investments are reported at fair value.

Deferred inflows of resources

In addition to liabilities, the statement of net position and fund financial statements will sometimes report a separate section for deferred inflows of resources. This separate financial statement element, deferred inflows of resources, represents an acquisition of net position that applies to a future period(s) and so will not be recognized as an inflow of resources (revenue) until that time. The government has one type of item, which arises only under a full accrual basis of accounting that qualifies as needing to be reported in this category. Accordingly, the item, deferred pension resources, is reported only in the government-wide statement of net position. This amount results from actuarial calculations and is deferred and recognized as an inflow of resources in the period that the amounts become available.

Note 1: SUMMARY OF SIGNIFICANT ACCOUNTING POLICIES - CONTINUED

Fund balance

In the fund financial statements, fund balance is divided into five classifications based primarily on the extent to which the Charter School is bound to observe constraints imposed upon the use of resources reported in the governmental funds. These classifications are defined as follows:

Nonspendable - Amounts that cannot be spent because they are not in spendable form, such as prepaid items and deposits receivable.

Restricted - Amounts related to externally imposed constraints established by creditors, grantors or contributors; or constraints imposed by state statutory provisions.

Committed - Amounts constrained for specific purposes that are internally imposed by formal action (resolution) of the Board of Directors, which is the Charter School's highest level of decision-making authority. Committed amounts cannot be used for any other purpose unless the Board of Directors modifies or rescinds the commitment by resolution.

Assigned - Amounts constrained for specific purposes that are internally imposed. In governmental funds other than the General fund, assigned fund balance represents all remaining amounts that are not classified as nonspendable and are neither restricted nor committed. In the General fund, assigned amounts represent intended uses established by the Board of Directors itself or by an official to which the governing body delegates the authority. The Board of Directors has adopted a fund balance policy which delegates the authority to assign amounts for specific purposes to the Director and Chief Financial Officer.

Unassigned - The residual classification for the General fund and also negative residual amounts in other funds.

The Charter School considers restricted amounts to be spent first when both restricted and unrestricted fund balance is available. Additionally, the Charter School would first use committed, then assigned, and lastly unassigned amounts of unrestricted fund balance when expenditures are made.

The Charter School has formally adopted a fund balance policy for the General fund. The Charter School's policy is to budget towards maintaining an unrestricted fund balance at fiscal year-end of 20 percent of total General fund expenditures.

Net position

In the government-wide financial statements, net position represents the difference between assets, deferred outflows of resources, and liabilities. Net position is displayed in three components:

- a. Investment in capital assets Consists of capital assets, net of accumulated depreciation.
- b. Restricted net position Consist of net position balances restricted when there are limitations imposed on their use through external restrictions imposed by creditors, grantors, laws or regulations of other governments.
- c. Unrestricted net position All other net position balances that do not meet the definition of "restricted" or "investment in capital assets."

When both restricted and unrestricted resources are available for use, it is the Charter School's policy to use restricted resources first, then unrestricted resources as they are needed.

Note 2: STEWARDSHIP, COMPLIANCE AND ACCOUNTABILITY

A. Budgetary information

Budgets are prepared for Charter School funds on the same basis and using the same accounting practices that are used in accounting and preparing financial statements for the General fund and the Community Service fund. The General fund budget was amended during the current fiscal year, increasing revenues and expenditures by \$131,974 and \$139,801, respectively. The Community Service fund budget was amended during the current fiscal year, decreasing revenues and expenditures by \$6,106 and \$6,153, respectively.

The Charter School follows these procedures in establishing the budgetary data reflected in the financial statements:

- 1. Prior to July 1, the budget is prepared by the Director to be adopted by the Board of Directors.
- 2. Budgets for the General fund are adopted on a basis consistent with accounting principles generally accepted in the United States of America (GAAP).
- 3. Budgeted amounts are as originally adopted, or as amended.
- 4. Budget appropriations lapse at year end.
- 5. The legal level of control is the fund level.
- 6. The Charter School does not use encumbrance accounting.

B. Excess of expenditures over appropriations

For the year ended June 30, 2016, expenditures exceeded appropriations in the following funds:

				Exp	ccess of enditures Over
Fund]	Budget	 Actual		opriations
Community service fund	\$	34,347	\$ 36,290	\$	1,943

Note 3: DETAILED NOTES ON ALL FUNDS

A. Deposits

Custodial credit risk for deposits and investments is the risk that in the event of a bank failure, the Charter School's deposits and investments may not be returned or the Charter School will not be able to recover collateral securities in the possession of an outside party. In accordance with Minnesota statutes and as authorized by the Board of Directors, the Charter School maintains deposits at those depository banks, all of which are members of the Federal Reserve System.

Minnesota statutes require that all Charter School deposits be protected by insurance, surety bond or collateral. The market value of collateral pledged must equal 110 percent of the deposits not covered by insurance or bonds.

Authorized collateral in lieu of a corporate surety bond includes:

- United States government Treasury bills, Treasury notes, Treasury bonds;
- Issues of United States government agencies and instrumentalities as quoted by a recognized industry quotation service available to the government entity;
- General obligation securities of any state or local government with taxing powers which is rated "A" or better by a national bond rating service, or revenue obligation securities of any state or local government with taxing powers which is rated "AA" or better by a national bond rating service;
- General obligation securities of a local government with taxing powers may be pledged as collateral against funds deposited by that same local government entity;
- Irrevocable standby letters of credit issued by Federal Home Loan Banks to a municipality accompanied by written evidence that the bank's public debt is rated "AA" or better by Moody's Investors Service, Inc., or Standard & Poor's Corporation; and
- Time deposits that are fully insured by any federal agency.

Minnesota statutes require that all collateral shall be placed in safekeeping in a restricted account at a Federal Reserve Bank, or in an account at a trust department of a commercial bank or other financial institution that is not owned or controlled by the financial institution furnishing the collateral. The selection should be approved by the Charter School.

At year end, the Charter School's carrying amount of deposits was \$391,695 and the bank balance was \$439,657. The entire bank balance was covered by federal depository insurance.

Note 3: DETAILED NOTES ON ALL FUNDS - CONTINUED

B. Capital assets

Capital asset activity for the year ended June 30, 2016, was as follows:

	eginning Balance	Ι	ncreases	Dec	reases	Ending Balance
Governmental activities Capital assets, being depreciated Equipment	\$ 72,010	\$	17,928	\$	-	\$ 89,938
Less accumulated depreciation for Equipment	 (2,857)		(10,340)			 (13,197)
Governmental activities capital assets, net	\$ 69,153	\$	7,588	\$		\$ 76,741

Depreciation expense was charged to functions/programs of the Charter School as follows:

C. Operating lease

On August 12, 2014, the Charter School entered into an agreement with the Perpich Center for Arts Education of Woodbury, Minnesota to lease space at 600 Weir Drive, Woodbury, Minnesota 55125 for a ten month period commencing September 1, 2014. The agreement was amended commencing July 1, 2015, and called for monthly base rental payments of \$22,480. The Charter School paid rent of \$269,767 under the agreement during the year ended June 30, 2016.

D. Long-term debt

Change in long-term liabilities

Long-term liability activity for the year ended June 30, 2016 was as follows:

	Beginnir Balance	0	I	ncreases	Deci	reases	Ending Balance	Within Year
Governmental activities Net pension liability								
TRA PERA	\$	-	\$	655,715 134,745	\$	-	\$ 655,715 134,745	\$ -
Governmental activity long-term liabilities	\$	_	\$	790,460	\$		\$ 790,460	\$

Note 4: DEFINED BENEFIT PENSION PLANS - STATEWIDE

Substantially all employees of the Charter School are required by state law to belong to pension plans administered by Teachers Retirement Association (TRA) or Public Employees Retirement Association (PERA), all of which are administered on a statewide basis.

Disclosures relating to these plans follow:

A. Teacher Retirement Association (TRA)

1. Plan description

The Teachers Retirement Association (TRA) is an administrator of a multiple employer, cost-sharing, defined benefit retirement fund. TRA administers a Basic Plan (without Social Security coverage) and a Coordinated Plan (with Social Security coverage) in accordance with Minnesota statutes, chapters 354 and 356. TRA is a separate statutory entity and administered by a Board of Trustees. The Board consists of four active member, one retired member and three statutory officials.

Teachers employed in Minnesota's public elementary and secondary school, Charter Schools, and certain educational institutions maintained by the State (except those teachers employed by city of St. Paul and by the University of Minnesota system) are required to be TRA members. State university, community college, and technical college teachers first employed by the Minnesota State College and Universities (MnSCU) may elect TRA coverage within one year of eligible employment. Alternatively, these teachers may elect coverage through the Defined Contribution Retirement Plan (DCR) administered by MnSCU.

2. Benefits provided

TRA provides retirement benefits as well as disability benefits to members and benefits to survivors upon death of eligible members. Benefits are established by Minnesota statute and vest after three years of service credit. The defined retirement benefits are based on a member's highest average salary for any five consecutive years of allowable service, age and a formula multiplier based on years of credit at termination of service.

Two methods are used to compute benefits for TRA's Coordinated and Basic Plan members. Members first employed before **July 1, 1989** receive the greater of the Tier I or Tier II as described:

Tier I:	Step Rate Formula	Percentage
Basic	1st ten years of service	2.2 percent per year
	All years after	2.7 percent per year
Coordinated	1st ten years if service years are prior to July 1, 2006 1st ten years if service years are July 1, 2006 or after All other years of service if service years are prior to July 1, 2006 All other years of service if service years are July 1, 2006 or after	1.2 percent per year1.4 percent per year1.7 percent per year1.9 percent per year

Note 4: DEFINED BENEFIT PENSION PLANS - STATEWIDE - CONTINUED

With these provisions:

- 1. Normal retirement age is 65 with less than 30 years of allowable service and age 62 with 30 or more years of allowable service.
- 2. 3.0 percent per year early retirement reduction factors for all years under normal retirement age.
- 3. Unreduced benefits for early retirement under a Rule-of-90 (age plus allowable service equals 90 or more).

or

Tier II: For years of service prior to July 1, 2006, a level formula of 1.7 percent per year for coordinated members and 2.7 percent per year for basic members. For years of service July 1, 2006 and after, a level formula of 1.9 percent per year for Coordinated members and 2.7 for Basic members applies. Beginning July 1, 2015, the early retirement reduction factors are based on rates established under Minnesota Statute. Smaller reductions, more favorable to the member, will be applied to individuals who reach age 62 and have 30 years or more of service credit.

Members first employed after **June 30, 1989** receive only the Tier II calculation with a normal retirement age that is their retirement age for full Social Security retirement benefits, but not to exceed age 66.

Six different types of annuities are available to members upon retirement. The No Refund Life Plan is a lifetime annuity that ceases upon the death or the retiree - no survivor annuity is payable. A retiring member may also choose to provide survivor benefits to a designated beneficiary(ies) by selecting one of the five plans, which have survivorship features. Vested members may also leave their contributions in the TRA Fund upon termination of service in order to qualify for a deferred annuity at retirement age. Any member terminating service is also eligible for a refund of their employee contributions plus interest.

The benefit provisions stated apply to active plan participants. Vested, terminated employees who are entitled to benefits but not yet receiving them are bound by the provisions in effect at the time they last terminated their public service.

3. Contribution rate

Per Minnesota statutes, chapter 354 sets the contribution rates for employees and employers. Rates for each fiscal year were:

	Ending June	2015 2015	Ending June	30, 2016
Plan	Employee	Employer	Employee	Employer
Basic	11.00%	11.50%	11.00%	11.50%
Coordinated	7.50%	7.50%	7.50%	7.50%

The Charter School's contributions to TRA for the years ending June 30, 2016, and 2015 were \$65,100 and \$43,189. The Charter School's contributions were equal to the contractually required contributions for each year as set by Minnesota statute.

Note 4: DEFINED BENEFIT PENSION PLANS - STATEWIDE - CONTINUED

The following is a reconciliation of employer contributions in TRA's CAFR "Statement of Changes in Fiduciary Net Position" to the employer contributions used in schedule of employer and non-employer pension allocations.

Employer contributions reported in TRA's CAFR Statement of Changes	
in Fiduciary Net Position	\$ 340,207,590
Deduct employer contributions not related to future contribution efforts	(704,635)
Deduct TRA's contributions not included in allocation	 (435,999)
Total employer contributions	339,066,956
Total non-employer contributions	 41,587,410
Total contributions reported in schedule of employer and non-employer	
pension allocations	\$ 380,654,366

Amounts reported in the allocation schedules may not precisely agree with financial statement amounts or actuarial valuations due to the number of decimal places used in the allocations. TRA has rounded percentage amounts to the nearest ten thousandths.

4. Merger of Duluth Teacher's Retirement Fund Association (DTRFA)

Legislation enacted in 2014 merged the Duluth Teacher's Retirement Fund Association (DTRFA) with TRA effective June 30, 2015. The beginning balances of total pension liability and fiduciary net position were adjusted to reflect the merger of DTRFA.

	6/30/2014 CAFR	Restated
Total pension liability (a) Plan fiduciary net position (b)	\$ 24,901,612,000 20,293,684,000	\$ 25,299,564,000 20,519,756,000
Net pension liability (a-b)	\$ 4,607,928,000	\$ 4,779,808,000

Note 4: DEFINED BENEFIT PENSION PLANS - STATEWIDE - CONTINUED

5. Actuarial assumptions

The total pension liability in the June 30, 2015, actuarial valuation was determined using the following actuarial assumptions, applied to all periods included in the measurement.

Key Methods and Assumptions Used in Valuation of Total Pension Liability

Actuarial information	
Measurement date	June 30, 2015
Valuation date	July 1, 2015
Experience study	October 30, 2009
Actuarial cost method	Entry Age Normal
Actuarial assumptions	
Investment rate of return	8.00%
Wage inflation	3.00%
Projected salary increase	3.50 - 12.00% - based on years of service
Cost of living adjustment	2.00%
Mortality assumption	
Pre-retirement	RP 2000 non-annuitant generational mortality,
	white collar adjustment, male rates set back
	5 years and female rates set back 7 years.
Post-retirement	RP 2000 annuitant generational mortality,
	white collar adjustment, male rates set back
	2 years and female rates set back 3 years.
Post-disability	RP 2000 disabled retiree mortality, without adjustment.

The actuarial assumptions used in the June 30, 2015, valuation were based on the results of an actuarial experience study for the period July 1, 2004 to June 30, 2008, and a limited scope experience study dated August 29, 2014. The limited scope experience study addressed only inflation and long-term rate of return for the GASB 67 valuation.

The long-term expected rate of return on pension plan investments was determined using a building-block method in which best-estimate ranges of expected future real rates of return (expected returns, net of pension plan investment expense and inflation) are developed for each major asset class. These ranges are combined to produce the long term expected rate of return by weighting the expected future real rates of return by the target asset allocation percentage and by adding expected inflation. The target allocation and best estimates of geometric real rates of return for each major asset class are summarized in the following table:

Asset Class	Target Allocation	Long-term Expected Real Rate of Return
Domestic stocks	45.00 %	5.50 %
International stocks	15.00	6.00
Bonds	18.00	1.45
Alternative assets	20.00	6.40
Unallocated cash	2.00	0.50
Total	100.00 %	

Note 4: DEFINED BENEFIT PENSION PLANS - STATEWIDE - CONTINUED

6. Discount rate

The discount rate used to measure the total pension liability was 8.00 percent. The projection of cash flows used to determine the discount rate assumed that employee contributions will be made at the fiscal 2016 contribution rate, contributions from charter schools will be made at contractually required rates (actuarially determined), and contributions from the state will be made at current statutorily required rates. Based on those assumptions, the pension plan's fiduciary net position was projected to be available to make all projected future benefit payments of current active and inactive employees. Therefore, the long-term expected rate of return on pension plan investments was applied to all periods of projected benefit payments to determine the total pension liability.

7. Net pension liability

On June 30, 2016, the Charter School reported a liability of \$655,715 for its proportionate share of the net pension liability. The net pension liability was measured as of June 30, 2015, and the total pension liability used to calculate the net pension liability was determined by an actuarial valuation as of that date. The Charter School's proportion of the net pension liability was based on the Charter School's contributions to TRA in relation to total system contributions including direct aid from the State of Minnesota, City of Minneapolis and Minneapolis School District. The Charter School's proportionate share was 0.0106 percent for the current year.

The pension liability amount reflected a reduction due to direct aid provided to TRA. The amount recognized by the Charter School as its proportionate share of the net pension liability, the direct aid, and total portion of the net pension liability that was associated with the Charter School were as follows:

Charter School's proportionate share of net pension liability	\$ 655,715
State's proportionate share of net pension liability associated with the Charter School	80,428

A change in benefit provisions that affected the measurement of the total pension liability since the prior measurement date was an increase of the contribution rates for both the member and employer. Section 3 contains the rate information.

There was a change in actuarial assumptions that affected the measurement of the total liability since the prior measurement date. Post-retirement benefit adjustments are now assumed to be 2.0 percent annually with no increase to 2.5 percent projected. The prior year valuation assumed a 2.5 percent increase commencing July 1, 2034.

For the year ended June 30, 2016, the Charter School recognized pension expense of \$191,605. It also recognized \$80,428 as an increase to pension expense for the support provided by direct aid.

Note 4: DEFINED BENEFIT PENSION PLANS - STATEWIDE - CONTINUED

On June 30, 2016, the Charter School had deferred resources related to pensions from the following sources:

	Ċ	Deferred Outflows of Resources		eferred nflows Resources
Differences between expected and				
actual experience	\$	622	\$	-
Changes in actuarial assumptions		83,273		-
Net difference between projected and				
actual earnings on plan investments		-		50,151
Changes in proportion		487,774		-
Contributions to TRA subsequent				
to the measurement date		65,100		-
Total	\$	636,769	\$	50,151

Deferred outflows of resources totaling \$65,100 related to pensions resulting from the Charter School's contributions to TRA subsequent to the measurement date will be recognized as a reduction of the net pension liability in the year ended June 30, 2017. Other deferred outflows of resources and deferred inflows of resources will be recognized in pension expense as follows:

2017 2018 2019 2020	\$ (128,235) (128,235) (128,235) (128,938)
2021	(7,875)

8. Pension liability sensitivity

The following presents the Charter School's proportionate share of the net pension liability calculated using the discount rate of 8.00 percent as well as the liability measured using one percent lower and one percent higher.

	Charter School's Proportionate Share of NPL							
1	Percent			1 Pe	ercent			
Decrease (7.00%)		Currer	nt (8.00%)	Increase	Increase (9.00%)			
\$	998,083	\$	655,715	\$	369,999			

The Charter School's proportion of the net pension liability was based on the employer contributions to TRA in relation to TRA's total employer contributions including direct aid contributions from the State of Minnesota, City of Minneapolis and Minneapolis School District.

9. Pension plan fiduciary net position

Detailed information about the plan's fiduciary net position is available in a separately-issued TRA financial report. That report can be obtained at www.MinnesotaTRA.org, by writing to TRA at 60 Empire Drive, Suite 400, St. Paul, MN, 55103-4000; or by calling (651) 296-2409 or (800) 657-3669.

Note 4: DEFINED BENEFIT PENSION PLANS - STATEWIDE - CONTINUED

B. Public Employees' Retirement Association (PERA)

1. Plan description

The Charter School participates in the following defined benefit pension plans administered by the Public Employees Retirement Association (PERA). PERA's defined benefit pension plans are established and administered in accordance with Minnesota statutes, chapters 353 and 356. PERA's defined benefit pension plans are tax qualified plans under Section 401 (a) of the Internal Revenue Code.

General Employees Retirement Plan (GERF)

All full-time and certain part-time employees of the Charter School, other than teachers, are covered by the General Employees Retirement Fund (GERF). GERF members belong to either the Coordinated Plan or the Basic Plan. Coordinated Plan members are covered by Social Security and Basic Plan members are not. The Basic Plan was closed to new members in 1967. All new members must participate in the Coordinated Plan.

2. Benefits provided

PERA provides retirement, disability and death benefits. Benefit provisions are established by state statute and can only be modified by the state legislature.

Benefit increases are provided to benefit recipients each January. Increases are related to the funding ratio of the plan. Members in plans that are at least 90 percent funded for two consecutive years are given 2.5 percent increases. Members in plans that have not exceeded 90 percent funded, or have fallen below 80 percent, are given 1 percent increases.

The benefit provisions stated in the following paragraphs of this section are current provisions and apply to active plan participants. Vested, terminated employees who are entitled to benefits but are not receiving them yet are bound by the provisions in effect at the time they last terminated their public service.

GERF benefits

Benefits are based on a member's highest average salary for any five successive years of allowable service, age, and years of credit at termination of service. Two methods are used to compute benefits for PERA's Coordinated and Basic Plan members. The retiring member receives the higher of a step-rate benefit accrual formula (Method 1) or a level accrual formula (Method 2). Under Method 1, the annuity accrual rate for a Basic Plan member is 2.2 percent of average salary for each of the first ten years of service and 2.7 percent for each remaining year. The annuity accrual rate for a Coordinated Plan member is 1.2 percent of average salary for each of the first ten years and 1.7 percent for each remaining year. Under Method 2, the annuity accrual rate is 2.7 percent of average salary for Basic Plan members and 1.7 percent for Coordinated Plan members for each year of service. For members hired prior to July 1, 1989, a full annuity is available when age plus years of service equal 90 and normal retirement age is 65. For members hired on or after July 1, 1989, normal retirement age is the age for unreduced Social Security benefits capped at 66.

Note 4: DEFINED BENEFIT PENSION PLANS - STATEWIDE - CONTINUED

3. Contributions

Minnesota statutes, chapter 353 sets the rates for employer and employee contributions. Contribution rates can only be modified by the state legislature.

GERF contributions

Basic Plan members and Coordinated Plan members were required to contribute 9.10 percent and 6.50 percent, respectively, of their annual covered salary in calendar year 2015. The Charter School was required to contribute the following percentages of annual covered payroll: 11.78 percent for Basic Plan members and 7.50 percent of Coordinated Plan members. The Charter School's contributions to the GERF for the years ending June 30, 2016 and 2015 were \$16,466 and \$11,515. The Charter School's contributions were equal to the contractually required contributions for each year as set by Minnesota statute.

4. Pension costs

At June 30, 2016, the Charter School reported a liability of \$134,745 for its proportionate share of the GERF's net pension liability. The net pension liability was measured as of June 30, 2015, and the total pension liability used to calculate the net pension liability was determined by an actuarial valuation as of that date. The Charter School's proportion of the net pension liability was based on the Charter School's contributions received by PERA during the measurement period for employer payroll paid dates from July 1, 2014 through June 30, 2015, relative to the total employer contributions received from all of PERA's participating employers. At June 30, 2015, the Charter School's proportionate share was 0.0026 percent.

For the year ended June 30, 2016, the Charter School recognized pension expense of \$49,902 for its proportionate share of GERF's pension expense.

At June 30, 2016, the Charter School reported its proportionate share of GERF's deferred outflows of resources and deferred inflows of resources, and its contributions subsequent to the measurement date, from the following sources:

	Deferred Outflows of Resources		I	eferred nflows Resources
Differences between expected and				
actual experience	\$	-	\$	6,793
Changes in actuarial assumptions		9,641		-
Net difference between projected and				
actual earnings on plan investments		-		11,995
Changes in proportion		105,505		-
Contributions to GERF subsequent				
to the measurement date		16,466		-
Total	\$	131,612	\$	18,788

Note 4: DEFINED BENEFIT PENSION PLANS - STATEWIDE - CONTINUED

Deferred outflows of resources totaling \$16,466 related to pensions resulting from Charter School contributions to GERF subsequent to the measurement date will be recognized as a reduction of the net pension liability in the year ended June 30, 2017. Other amounts reported as deferred outflows and inflows of resources related to GERF pensions will be recognized in pension expense as follows:

2017	\$ (32,665)
2018	(32,665)
2019	(27,844)
2020	(3,184)

5. Actuarial assumptions

The total pension liability in the June 30, 2015, actuarial valuation was determined using the following actuarial assumptions:

Inflation	2.75% per year
Active member payroll growth	3.50% per year
Investment rate of return	7.90%

Salary increases were based on a service-related table. Mortality rates for active members, retirees, survivors and disabilitants were based on RP-2000 tables for males or females, as appropriate, with slight adjustments.

Actuarial assumptions used in the June 30, 2014 valuation were based on the results of actuarial experience studies. The experience study in the GERF was for the period July 1, 2004 through June 30, 2008, with an update of economic assumptions in 2014. Experience studies have not been prepared for PERA's other plans, but assumptions are reviewed annually.

There were no changes in actuarial assumptions in 2015.

The long-term expected rate of return on pension plan investments is 7.90 percent. The State Board of Investment, which manages the investments of PERA, prepares an analysis of the reasonableness of the long-term expected rate of return on a regular basis using a building-block method in which best-estimate ranges of expected future rates of return are developed for each major asset class. These ranges are combined to produce an expected long-term rate of return by weighting the expected future rates of return by the target asset allocation percentages. The target allocation and best estimates of arithmetic real rates of return for each major asset class are summarized in the following table:

Long torm

Asset Class	Target Allocation	Expected Real Rate of Return		
Domestic stocks	45.00 %	5.50 %		
International stocks	15.00	6.00		
Bonds	18.00	1.45		
Alternative assets	20.00	6.40		
Cash	2.00	0.50		
Total	<u> 100.00 </u> %			

Note 4: DEFINED BENEFIT PENSION PLANS - STATEWIDE - CONTINUED

6. Discount rate

The discount rate used to measure the total pension liability was 7.90 percent. The projection of cash flows used to determine the discount rate assumed that employee and employer contributions will be made at the rate specified in statute. Based on that assumption, each of the pension plan's fiduciary net position was projected to be available to make all projected future benefit payments of current active and inactive employees. Therefore, the long-term expected rate of return on pension plan investments was applied to all periods of projected benefit payments to determine the total pension liability.

7. Pension liability sensitivity

The following presents the Charter School's proportionate share of the net pension liability for all plans it participates in, calculated using the discount rate disclosed in the preceding paragraph, as well as what the Charter School's proportionate share of the net pension liability would be if it were calculated using a discount rate 1 percentage point lower or 1 percentage point higher than the current discount rate:

		Charter School's Proportionate Share of NPL							
	1	1 Percent				1 Percent			
	Decre	Decrease (6.90%)		Current (7.90%)		Increase (8.90%)			
GERF	\$	211,868	\$	134,745	\$	71,054			

8. Pension plan fiduciary net position

Detailed information about each defined benefit pension plan's fiduciary net position is available in a separatelyissued PERA financial report. That report may be obtained on the Internet at www.mnpera.org; by writing to PERA at 60 Empire Drive #200, St. Paul, Minnesota, 55103-2088; or by calling (651) 296-7460 or (800) 652-9026.

Note 5: OTHER INFORMATION

A. Risk management

The Charter School is exposed to various risks of loss related to torts: theft of, damage to and destruction of assets; errors and omissions; injuries to employees; and natural disasters for which the Charter School carries commercial insurance. Settled claims have not exceeded this commercial coverage in fiscal year 2016.

Liabilities are reported when it is probable that a loss has occurred and the amount of the loss can be reasonably estimated. Liabilities, if any, include an amount for claims that have been incurred but not reported (IBNRs). The Charter School's management is not aware of any incurred but not reported claims.

B. Commitments and contingencies

Federal and state programs

Amounts received or receivable from federal and state agencies are subject to agency audit and adjustment. Any disallowed claims, including amounts already collected, may constitute a liability of the applicable fund. The amount, if any, of funds which may be disallowed by the agencies cannot be determined at this time although the Charter School expects such amounts, if any, to be immaterial.

C. Economic dependency

The Charter School has a significant amount of revenue (89 percent) coming from the State of Minnesota.

D. Income taxes

The Charter School is exempt from federal and state income taxes under Section 501(c)(3) of the Internal Revenue Code and similar state income tax laws. The Organization is not a private foundation and contributions to the Charter School qualify as a charitable tax deduction by the contributor.

The Organization has evaluated and determined that there are no uncertain tax positions as of June 30, 2016. The Association's tax returns are subject to possible examination by the taxing authorities.

THIS PAGE IS LEFT BLANK

INTENTIONALLY

REQUIRED SUPPLEMENTARY INFORMATION

WOODBURY LEADERSHIP ACADEMY CHARTER SCHOOL NO. 4228 WOODBURY, MINNESOTA

> FOR THE YEAR ENDED JUNE 30, 2016

WOODBURY LEADERSHIP ACADEMY CHARTER SCHOOL NO. 4228 WOODBURY, MINNESOTA REQUIRED SUPPLEMENTARY INFORMATION FOR THE YEAR ENDED JUNE 30, 2016

Schedule of employer's share of TRA net pension liability

	Required Supplementary Information									
						Charter School's				
			State's			Proportionate				
			Proportionate			Share of the				
		Charter School's	Share of			Net Pension				
		Proportionate	the Net Pension			Liability as a	Plan Fiduciary			
	Charter School's	Share of	Liability		Charter School's	Percentage of	Net Position			
Fiscal	Proportion of	the Net Pension	Associated with		Covered	Covered	as a Percentage			
Year	the Net Pension	Liability	the Charter School	Total	Payroll	Payroll	of the Total			
Ending	Liability	(a)	(b)	(a+b)	(c)	((a+b)/c)	Pension Liability			
06/30/15	0.0106 %	\$ 655,715	\$ 80,428	\$ 736,143	\$ 868,000	75.5 %	76.8 %			

Schedule of employer's TRA contributions

				Requir	ed Supplen	nentary Info	ormation			
			Contr	ributions in						
			Rela	tion to the						
	Sta	atutorily	Sta	atutorily	Contr	ibution	Char	ter School's	Contribution	is as
Fiscal	R	equired	R	equired	Defi	ciency	(Covered	a Percentag	e of
Year	Cor	ntribution	Contribution		(Ex	cess)		Payroll	Covered Pag	yroll
Ending		(a)		(b)	(a	-b)		(c)	(b/c)	
06/30/16 06/30/15	\$	65,100 43,189	\$	65,100 43,189	\$	-	\$	868,000 575,853	7.	5 % 5

WOODBURY LEADERSHIP ACADEMY CHARTER SCHOOL NO. 4228 WOODBURY, MINNESOTA REQUIRED SUPPLEMENTARY INFORMATION FOR THE YEAR ENDED JUNE 30, 2016

Schedule of employer's share of PERA net pension liability

			Requi	red Sup	plementary Info	ormation	
						Charter School's	
						Proportionate	
						Share of the	
		Cha	rter School's			Net Pension	
		Pr	oportionate			Liability as a	Plan Fiduciary
	Charter School's		Share of	Cha	rter School's	Percentage of	Net Position
Fiscal	Proportion of	the	Net Pension		Covered	Covered	as a Percentage
Year	the Net Pension		Liability		Payroll	Payroll	of the Total
Ending	Liability		(a)		(c)	((a+b)/c)	Pension Liability
06/30/15	0.0026 %	\$	134,745	\$	219,547	61.4 %	78.7

Schedule of employer's share of PERA contributions

				Requir	ed Supplen	nentary Inf	ormation	1		
				ributions in						
			Rela	tion to the						
	Sta	atutorily	St	atutorily	Contr	ibution	Cha	rter School's	Contributio	ons as
Fiscal	R	equired	R	equired	Defic	ciency	(Covered	a Percenta	ge of
Year	Cor	tribution	Cor	ntribution	(Exe	cess)		Payroll	Covered Pa	ayroll
Ending		(a)		(b)	(a	-b)		(c)	(b/c)	
06/30/16 06/30/15	\$	16,466 11,515	\$	16,466 11,515	\$	-	\$	219,547 153,533		1.5 % 1.5

THIS PAGE IS LEFT BLANK

INTENTIONALLY

TABLE

WOODBURY LEADERSHIP ACADEMY CHARTER SCHOOL NO. 4228 WOODBURY, MINNESOTA

FOR THE YEAR ENDED JUNE 30, 2016

Fiscal Compliance Report - 6/30/2016 District: WOODBURY LEADERSHIP ACAD (4228-7)

	Audit	UFARS	Audit - UFARS		Audit	UFARS	Audit - UFARS
01 GENERAL FUND				06 BUILDING CONSTRUC	TION		
Total Revenue	\$2,357,355	\$2,357,354	<u>\$1</u>	Total Revenue	\$0	<u>\$0</u>	<u>\$0</u>
Total Expenditures <i>Non Spendable:</i>	\$2,105,292	<u>\$2,105,292</u>	<u>\$0</u>	Total Expenditures Non Spendable:	\$0	<u>\$0</u>	<u>\$0</u>
4.60 Non Spendable Fund Balance Restricted / Reserved:	\$37,649	\$37,649	<u>\$0</u>	4.60 Non Spendable Fund Balance Restricted / Reserved:	\$0	<u>\$0</u>	<u>\$0</u>
4.03 Staff Development	\$0	<u>\$0</u>	<u>\$0</u>	4.07 Capital Projects Levy	\$0	<u>\$0</u>	<u>\$0</u>
4.05 Deferred Maintenance	\$0	<u>\$0</u>	<u>\$0</u>	4.09 Alternative Facility Program	\$0	<u>\$0</u>	<u>\$0</u>
4.06 Health and Safety	\$0	<u>\$0</u>	<u>\$0</u>	4.13 Project Funded by COP	\$0	<u>\$0</u>	<u>\$0</u>
4.07 Capital Projects Levy	\$0	<u>\$0</u>	<u>\$0</u>	4.67 LTFM	\$0	<u>\$0</u>	<u>\$0</u>
4.08 Cooperative Revenue	\$0	<u>\$0</u>	<u>\$0</u>	Restricted:	\$ 0	* •	* •
4.09 Alternative Facility Program	\$0	<u>\$0</u>	<u>\$0</u>	4.64 Restricted Fund Balance Unassigned:	\$0	<u>\$0</u>	<u>\$0</u>
4.13 Project Funded by COP	\$0	<u>\$0</u>	<u>\$0</u>	4.63 Unassigned Fund Balance	\$0	<u>\$0</u>	<u>\$0</u>
4.14 Operating Debt	\$0	<u>\$0</u>	<u>\$0</u>	C			_
4.16 Levy Reduction	\$0	<u>\$0</u>	<u>\$0</u>	07 DEBT SERVICE			
4.17 Taconite Building Maint	\$0	<u>\$0</u>	<u>\$0</u>	Total Revenue	\$0	<u>\$0</u>	<u>\$0</u>
4.23 Certain Teacher Programs	\$0	<u>\$0</u>	<u>\$0</u>	Total Expenditures	\$0	<u>\$0</u>	<u>\$0</u>
4.24 Operating Capital	\$0	<u>\$0</u>	<u>\$0</u>	Non Spendable:			
4.26 \$25 Taconite	\$0	<u>\$0</u>	<u>\$0</u>	4.60 Non Spendable Fund Balance Restricted / Reserved:	\$0	<u>\$0</u>	<u>\$0</u>
4.27 Disabled Accessibility	\$0	<u>\$0</u>	<u>\$0</u>	4.25 Bond Refundings	\$0	<u>\$0</u>	\$0
4.28 Learning & Development	\$0	<u>\$0</u>	<u>\$0</u>	4.51 QZAB Payments	\$0	<u>\$0</u>	<u>\$0</u>
4.34 Area Learning Center	\$0	<u>\$0</u>	<u>\$0</u>	Restricted:	•		<u></u>
4.35 Contracted Alt. Programs	\$0	<u>\$0</u>	<u>\$0</u>	4.64 Restricted Fund Balance	\$0	<u>\$0</u>	<u>\$0</u>
4.36 State Approved Alt. Program	\$0	<u>\$0</u>	<u>\$0</u>	Unassigned:	\$ 0	* •	* •
4.38 Gifted & Talented	\$0	<u>\$0</u>	<u>\$0</u>	4.63 Unassigned Fund Balance	\$0	<u>\$0</u>	<u>\$0</u>
4.40 Teacher Development and Evaluation	\$0	<u>\$0</u>	<u>\$0</u>	08 TRUST			
4.41 Basic Skills Programs	\$0	<u>\$0</u>	<u>\$0</u>	Total Revenue	\$0	<u>\$0</u>	<u>\$0</u>
4.45 Career Tech Programs	\$0	<u>\$0</u>	<u>\$0</u>	Total Expenditures	\$0	<u>\$0</u>	<u>\$0</u>
4.48 Achievement and Integration	\$0	<u>\$0</u>	<u>\$0</u>	4.22 Unassigned Fund Balance (Net Assets)	\$0	<u>\$0</u>	<u>\$0</u>
4.49 Safe School Crime - Crime Levy	\$0	<u>\$0</u>	<u>\$0</u>	,			
4.50 Pre-Kindergarten	\$0	<u>\$0</u>	<u>\$0</u>	20 INTERNAL SERVICE			
4.51 QZAB Payments	\$0	<u>\$0</u>	<u>\$0</u>	Total Revenue	\$0	<u>\$0</u>	<u>\$0</u>
4.52 OPEB Liab Not In Trust	\$0	<u>\$0</u>	<u>\$0</u>	Total Expenditures	\$0	<u>\$0</u>	<u>\$0</u>
4.53 Unfunded Sev & Retiremt Levy	\$0	<u>\$0</u>	<u>\$0</u>	4.22 Unassigned Fund Balance (Net Assets)	\$0	<u>\$0</u>	<u>\$0</u>
4.67 LTFM <i>Restricted:</i>	\$0	<u>\$0</u>	<u>\$0</u>	25 OPEB REVOCABLE TR	UCT		
4.64 Restricted Fund Balance Committed:	\$0	<u>\$0</u>	<u>\$0</u>	Total Revenue	\$0	<u>\$0</u>	<u>\$0</u>
4.18 Committed for Separation	\$0	<u>\$0</u>	<u>\$0</u>	Total Expenditures	\$0	\$0	\$0
4.61 Committed Fund Balance <i>Assigned:</i>	\$0	<u>\$0</u>	<u>\$0</u>	4.22 Unassigned Fund Balance (Net Assets)	\$0	<u>\$0</u>	<u>\$0</u>
4.62 Assigned Fund Balance Unassigned:	\$0	<u>\$0</u>	<u>\$0</u>	45 OPEB IRREVOCABLE	FRUST		
4.22 Unassigned Fund Balance	\$373,214	\$373,214	<u>\$0</u>	Total Revenue	\$0	<u>\$0</u>	<u>\$0</u>
-				Total Expenditures	\$0	<u>\$0</u>	<u>\$0</u>
02 FOOD SERVICES				4.22 Unassigned Fund Balance (Net Assets)	\$0	<u>\$0</u>	<u>\$0</u>
Total Revenue	\$0	<u>\$0</u>	<u>\$0</u>	100003			

Total Expenditures	\$0	\$0	\$0
Non Spendable:	֥		<u></u>
4.60 Non Spendable Fund Balance Restricted / Reserved:	\$0	<u>\$0</u>	<u>\$0</u>
4.52 OPEB Liab Not In Trust <i>Restricted:</i>	\$0	<u>\$0</u>	<u>\$0</u>
4.64 Restricted Fund Balance <i>Unassigned:</i>	\$0	<u>\$0</u>	<u>\$0</u>
4.63 Unassigned Fund Balancee	\$0	<u>\$0</u>	<u>\$0</u>
04 COMMUNITY SERVICE			
Total Revenue	\$104,303	\$104,303	<u>\$0</u>
Total Expenditures Non Spendable:	\$36,290	<u>\$36,289</u>	<u>\$1</u>
4.60 Non Spendable Fund Balance Restricted / Reserved:	\$0	<u>\$0</u>	<u>\$0</u>
4.26 \$25 Taconite	\$0	<u>\$0</u>	<u>\$0</u>
4.31 Community Education	\$0	<u>\$0</u>	<u>\$0</u>
4.32 E.C.F.E	\$0	<u>\$0</u>	<u>\$0</u>
4.40 Teacher Development and Evaluation	\$0	<u>\$0</u>	<u>\$0</u>
4.44 School Readiness	\$0	<u>\$0</u>	<u>\$0</u>
4.47 Adult Basic Education	\$0	<u>\$0</u>	<u>\$0</u>
4.52 OPEB Liab Not In Trust <i>Restricted:</i>	\$0	<u>\$0</u>	<u>\$0</u>
4.64 Restricted Fund Balance <i>Unassigned:</i>	\$127,047	<u>\$127,047</u>	<u>\$0</u>
4.63 Unassigned Fund Balance	\$0	<u>\$0</u>	<u>\$0</u>

47 OPEB DEBT SERVICE

Total Revenue	\$0	<u>\$0</u>	<u>\$0</u>
Total Expenditures Non Spendable:	\$0	<u>\$0</u>	<u>\$0</u>
4.60 Non Spendable Fund Balance <i>Restricted:</i>	\$0	<u>\$0</u>	<u>\$0</u>
4.25 Bond Refundings	\$0	<u>\$0</u>	<u>\$0</u>
4.64 Restricted Fund Balance <i>Unassigned:</i>	\$0	<u>\$0</u>	<u>\$0</u>
4.63 Unassigned Fund Balance	\$0	<u>\$0</u>	<u>\$0</u>

THIS PAGE IS LEFT BLANK

INTENTIONALLY

OTHER REQUIRED REPORTS

WOODBURY LEADERSHIP ACADEMY CHARTER SCHOOL NO. 4228 WOODBURY, MINNESOTA

> FOR THE YEAR ENDED JUNE 30, 2016

THIS PAGE IS LEFT BLANK

INTENTIONALLY



INDEPENDENT AUDITOR'S REPORT ON MINNESOTA LEGAL COMPLIANCE

Members of the Board of Directors Woodbury Leadership Academy, Charter School No. 4228 Woodbury, Minnesota

We have audited, in accordance with auditing standards generally accepted in the United States of America and the standards applicable to financial audits contained in *Government Auditing Standards*, issued by the Comptroller General of the United States, the financial statements of the governmental activities and the major funds of the Woodbury Leadership Academy (the Charter School), Woodbury, Minnesota as of and for the year ended June 30, 2016, and the related notes to the financial statements, and have issued our report thereon dated October 24, 2016.

The *Minnesota Legal Compliance Audit Guide for Charter Schools*, promulgated by the State Auditor pursuant to Minnesota Statute § 6.65, contains two categories of compliance to be tested in audits of charter schools: uniform financial accounting and reporting standards, and charter schools.

In connection with our audit, nothing came to our attention that caused us to believe that the Charter School failed to comply with the provisions of the *Minnesota Legal Compliance Audit Guide for Charter Schools*. However, our audit was not directed primarily toward obtaining knowledge of such noncompliance. Accordingly, had we performed additional procedures, other matters may have come to our attention regarding the Charter School's noncompliance with the above referenced provisions.

The purpose of this report is solely to describe the scope of our testing of compliance and the results of that testing, and not to provide an opinion on compliance. Accordingly, this communication is not suitable for any other purpose.

to Eich & Mayro, LLP

ABDO, EICK & MEYERS, LLP Minneapolis, Minnesota October 24, 2016



INDEPENDENT AUDITOR'S REPORT ON INTERNAL CONTROL OVER FINANCIAL REPORTING AND ON COMPLIANCE AND OTHER MATTERS BASED ON AN AUDIT OF FINANCIAL STATEMENTS PERFORMED IN ACCORDANCE WITH GOVERNMENT AUDITING STANDARDS

Members of the Board of Directors Woodbury Leadership Academy, Charter School No. 4228 Woodbury, Minnesota

We have audited, in accordance with the auditing standards generally accepted in the United States of America and the standards applicable to financial audits contained in *Government Auditing Standards* issued by the Comptroller General of the United States, the financial statements of governmental activities and the major funds of the Woodbury Leadership Academy, (the Charter School), Woodbury, Minnesota, as of June 30, 2016, and the related notes to the financial statements, which collectively comprise the Charter School's basic financial statements, and have issued our report thereon dated October 24, 2016.

Internal Control over Financial Reporting

In planning and performing our audit of the financial statements, we considered the Charter School's internal control over financial reporting (internal control) to determine the audit procedures that are appropriate in the circumstances for the purpose of expressing our opinions on the financial statements, but not for the purpose of expressing an opinion on the effectiveness of the Charter School's internal control. Accordingly, we do not express an opinion on the effectiveness of the Charter School's internal control.

A *deficiency in internal control* exists when the design or operation of a control does not allow management or employees, in the normal course of performing their assigned functions, to prevent, or detect and correct, misstatements on a timely basis. A *material weakness* is a deficiency, or a combination of deficiencies, in internal control, such that there is a reasonable possibility that a material misstatement of the entity's financial statements will not be prevented, or detected and corrected on a timely basis. A *significant deficiency* is a deficiency, or a combination of deficiencies, in internal control that is less severe than a material weakness, yet important enough to merit attention by those charged with governance.

Our consideration of internal control was for the limited purpose described in the first paragraph of this section and was not designed to identify all deficiencies in internal control that might be material weaknesses or significant deficiencies. Given these limitations, during our audit we did not identify any deficiencies in internal control that we consider to be material weaknesses. However, material weaknesses may exist that have not been identified.

Compliance and Other Matters

As part of obtaining reasonable assurance about whether the Charter School's financial statements are free from material misstatement, we performed tests of its compliance with certain provisions of laws, regulations, contracts, and grant agreements, noncompliance with which could have a direct and material effect on the determination of financial statement amounts. However, providing an opinion on compliance with those provisions was not an objective of our audit, and accordingly, we do not express such an opinion. The results of our tests disclosed no instances of noncompliance or other matters that are required to be reported under *Government Auditing Standards*.

Purpose of this Report

The purpose of this report is solely to describe the scope of our testing of internal control and compliance and the results of that testing, and not to provide an opinion on the effectiveness of the Charter School's internal control or on compliance. This report is an integral part of an audit performed in accordance with *Government Auditing Standards* in considering the Charter School's internal control and compliance. Accordingly, this communication is not suitable for any other purpose.

bolo Eich & Mayro, LLP

ABDO, EICK & MEYERS, LLP Minneapolis, Minnesota October 24, 2016

